Item 9.01. Financial Statements and Exhibits

(d) Exhibits

Exhibit No. N

Name

SIGNATURE

Exhibit No.


Name




LIBERTY INTERACTIVE CORPORATION REPORTS THIRD QUARTER 2015 FINANCIAL RESULTS


Share Repurchases

FOOTNOTES



QVC OPERATING METRICS – QUARTER











(amounts in millions)	6/30/2015	9/30/2015
Total Attributed QVC Group	\$ 1,4	05 \$ 1,146
Total Attributed Liberty Ventures Group	\$ 4,8	25 \$ 4,927



Important Notice:

This press release includes certain forwwf





(amounts in millions)

(amounts in millions)		. <u> </u>	. <u> </u>		
			<u> </u>		
Consolidated Liberty Interactive Corp. Adjusted OIBDA	\$ 425	\$ 650	\$ 419	\$ 459	\$ 434
Consolidated Liberty Interactive Corp. Operating Income	\$ 239	\$ 444	\$ 236	\$ 269	\$ 247



LIBERTY INTERACTIVE CORPORATION BALANCE SHEET INFORMATION September 30, 2015 - (unaudited)

	Attrib QVC Group	outed Ventures Group	Inter-group Eliminations	Consolidated Liberty
Assets				
	2,840	3,058	(206)	5,692
Liabilities and Equity	\$ 12,588	5,903	(206)	18,285
	1.514	22(9	(200)	
	1,514	2,268	(206)	3,576
	8,327	4,362	(206)	12,483
	\$ 12,588	5,903	(206)	18,285



